

Models SSE, SSL, and SSN

Overview

Chalwyn Spark Arrestors help mitigate the risk of fire from the ignition of flammable materials caused by spark emission from diesel engine exhaust. They are a basic but key safety feature for both hazardous area and lower risk diesel engine applications such as forestry or agriculture where a stray spark may cause ignition of combustible material.

Virtually all legislation with regard to operating a diesel engine in a hazardous area includes a mandatory requirement to fit a properly tested and approved exhaust spark arrestor.

Typical Applications

- Where spark emission from a diesel engine exhaust could lead to the ignition of flammable material
- · Offshore platforms and drilling rigs
- Refinery vehicles and equipment
- Forklift trucks in defined hazardous areas

Features and Benefits

- EN 1834 certified for safe use in potentially explosive atmospheres
- Utilized globally in the oil and gas industry
- Constructed from stainless steel (14404/316) for corrosion resistance and longevity
- Wide range available-up to 750 kW (1005 hp)
- SSL and SSN give good noise attenuation with exceptional spark-arresting results and can replace silencers in approved applications
- SSN specially designed with lower restriction to meet the requirements of the latest generation of low emission diesel engines (including those with DPF) respecting engine manufacturers' published back pressure specification. This includes commercial vehicles (Euro 6) and industrial engines conforming to Stage V (North American Tier 4)



Secondary - SSE 4 kW (5 hp) - 123 kW (165 hp)



Primary - SSL 8 kW (10 hp) - 559 kW (750hp)



Ultra-low restriction - SSN 10 kW (13 hp) - 750 kW (1005 hp)



Ultra-low restriction design - SSN (Cutaway)



Models SSE, SSL, and SSN

Operating Principle

Chalwyn spark arrestors are the quenching type as defined in BS EN 1834-1:2000 clause 5.10.2. In this cyclonic design the glowing particles emitted from a diesel engine exhaust are spun and repeatedly

impacted against internal spark arrestor surfaces. This cools them and breaks them down before eventual safe discharge to atmosphere.

Approvals

Spark arrestor types SSL and SSE have been type tested and meet the spark arresting performance specified for diesel engine exhaust spark arrestors for use in zone 1 and zone 2 hazardous areas as defined by the ATEX Directive. Types SSL and SSE are marked:

 $\langle x3 \rangle$

GD

Important Note: In order to fully comply with the requirements of the ATEX Directive, the installer/

user shall ensure that the spark arrestor is suitable for its intended purpose (undertake a spark test if necessary) and shall be included in the temperature assessment of the completed engine prior to commissioning, in accordance with the following stanards appropriate to the particular application.

EN 1834 - 1 : 2000 clause 5.3 EN 1834 - 2 : 2000 clause 5.2 EN 1834 - 3 : 2000 clause 5.1

Product Range

Type SSE

- Compact spark arrestors designed for 'end of line' permanent or temporary installation
- ATEX approved for Zones 1 and 2 hazardous area applications (see IMPORTANT NOTE under Approvals above)
- Sizes to suit engine ratings from 4 kw (5hp) to 123 kw (165 hp)
- Manufactured in 316 grade stainless steel
- Can be mounted vertically or horizontally
- Slotted inlet and outlet pipe for clamping to exhaust pipe (plain outlet pipe with OD same as inlet pipe ID)
- Many standard sizes available from stock
- Single fixing clamp supplied

Type SSL

- Combined spark arrestor/industrial standard silencers designed for permanent installation
- ATEX approved for Zones 1 and 2 hazardous area applications (see IMPORTANT NOTE under Approvals above)
- Sizes to suit engine ratings from 8 kw (10hp) to 559 kw (750hp)
- Manufactured in 316 grade stainless steel
- Can be mounted vertically or horizontally
- Slotted inlet and outlet pipe for clamping
- Many standard sizes available from stock

Type SSN

- Combined spark arrestor/industrial standard silencers designed for permanent installation
- ATEX approved for Zones 1 and 2 hazardous area applications (See IMPORTANT NOTE under Approvals above)
- Sizes to suit engine ratings from 10 kw (13hp) to 750 kw (1005hp)
- Manufactured in 316 grade stainless steel
- Can be mounted vertically or horizontally
- Slotted inlet and outlet pipe for clamping
- Designed to meet the requirements of the latest generation of low emission diesel engines
- Suitable for all modern turbo charged engines



Models SSE, SSL, and SSN

Installation

Fit the spark arrestor into the diesel engine exhaust pipe at any convenient position. Guard as necessary to avoid any hazard arising from contact with the hot surface.

Ensure correct gas flow direction as indicated by the arrow on the spark arrestor.

Provide adequate support for the spark arrestor and associated exhaust pipe-work. Support brackets up to 400mm (16") diameter are available from Chalwyn. Use flexible sections where required to avoid excessive stresses.

IMPORTANT: Early mechanical failure will occur if the spark arrestor is not supported and installed correctly. SSL and SSN ranges must always be supported at both ends. SSE can be mounted vertically using only the inlet pipe clamp if required.

Use a proprietary exhaust gas sealant as necessary to make certain all joints in the exhaust system are gas tight.

Check that under the full range of operating conditions the spark arrestor surface temperature does not exceed any maximum specified for the application.

Selection

The limiting engine ratings shown in the table for each spark arrestor type should not be exceeded. Where a diesel engine exhaust system also includes other features with significant flow restriction (e.g., flame traps, restrictive silencers, etc.), or the engine manufacturer specifies an unusually low back pressure limit, or where specific noise reduction levels are specified, the installer/user must ensure the spark

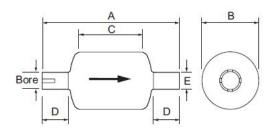
arrestor meets all requirements of the intended application. If in doubt please check with your local Chalwyn Sales Office (see page 8).

Note that when selecting a "clamp on" pipe arrangement, the tabulated data relates to the internal bore of the spark arrestor pipe stubs.



Models SSE, SSL, and SSN

Type SSE



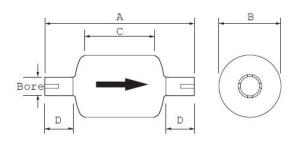
Product Code	Pipe	Bore	Engine Power Range		А	В	С	D	Approximate Weight	
	mm	in	kW	hp	mm	mm	mm	mm	kg	lb
SSE0191D	31.8	11/4								
SSE0191E	34.9	13/8	1 4 10	5-25	353	92	135	85	1.6	2.5
SSE0191F	38.1	11/2	4-19							3.5
SSE0191H	44.5	13/4]							
SSE0261F	38.1	11/2								
SSE0261H	44.5	13/4	11-26	15-35	369	127	145	80	2.5	5.5
SSE0262A	50.8	2	1							
SSE0381H	44.5	13/4	15-37	20-50	393	152	165	85	3	
SSE0382A	50.8	2								
SSE0382D	57.2	21/4								6.6
SSE0382F	63.5	21/2								
SSE0532A	50.8	2	ĺ							
SSE0532D	57.2	21/4	22-52	30-70	434	177	200	85	4	8.8
SSE0532F	63.5	21/2]							
SSE0682A	50.8	2	ĺ							
SSE0682F	63.5	2½	1	40-90	450	202	205	95	5	11
SSE0682H	69.9	23/4	30-67							
SSE0683A	76.2	3								
SSE0982F	63.5	21/2								
SSE0983A	76.2	3	52-97	70-130	487	233	235	70	5	11
SSE0983F	88.9	31/2	1							

Note: Outlet diameter E matches the inlet diameter shown on the table above.



Models SSE, SSL, and SSN

Type SSL

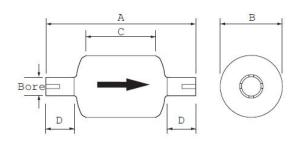


Product Code	Pipe	Bore	e Engine P Rang		А	В	С	D	Appro> Wei	
	mm	in	kW	hp	mm	mm	mm	mm	kg	lb
SSL0341D	31.8	11/4								
SSL0341E	34.9	13/8]							
SSL0341F	38.1	11/2	1							
SSL0341G	41.2	15/8	8-34	10-45	490	92	305	65	2	4.4
SSL0341H	44.5	13/4								
SSL0341J	48.0	17/8								
SSL0342A	50.8	2								
SSL0601H	44.4	13/4								
SSL0601J	48.0	17/8								
SSL0602A	50.8	2								
SSL0602C	55.0	23/16	10.60	25-80	465	152	275	65	3	
SSL0602D	57.2	21/4	19-60							6.6
SSL0602E	60.3	23/8								
SSL0602F	63.5	21/2								
SSL0602H	69.9	23/4								
SSL09X2A	50.8	2								
SSL09X2C	55.0	23/16								
SSL09X2D	57.4	21/4								
SSL09X2E	60.3	23/8	37-90	50-120	728	152	507	90	5.5	12.1
SSL09X2F	63.5	21/2								
SSL09X2H	69.9	23/4								
SSL09X3A	76.2	3								
SSL15X3A	76.2	3								
SSL15X3F	88.9	31/2	71-149	95-200	865	178	645	65	7.5	16.5
SSL15X4A	101.6	4	<u> </u>							
SSL2264A	101.6	4								
SSL2264F	114.3	41/2	112 225	150-300	1000	202	760	00	10.0	23
SSL2264H	120.6	4¾	112-225	130-300	1000	202	760	90	10.8	23
SSL2265A	127	5								



Models SSE, SSL, and SSN

Type SSL continued

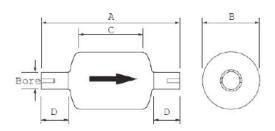


Product Code	Pipe	Bore	Engine Power Range		А	В	С	D	Approximate Weight	
	mm	in	kW	hp	mm	mm	mm	mm	kg	lb
SSL2554A	101.6	4								
SSL2554F	114.3	41/2	112 255	150 240	1145	202	010	00	1,1	24
SSL2554H	120.6	43/4	112-255	150-340	1145	202	910	90	11	24
SSL2555A	127	5	1							
SSL3134A	101.6	4				ĺ				
SSL3134E	110	43/8	1							
SSL3134F	114.3	41/2	1,06,000	240 405	1195	234	0.50			22
SSL3135A	127	5	186-300	240-405			960	85	14.7	33
SSL3135F	139.7	5½	1							
SSL3136A	152.4	6	1							
SSL3384A	101.6	4		250-450	1335	234	1110	85		
SSL3384E	110.0	43/8	1							
SSL3384F	114.3	41/2	1							
SSL3385A	127.0	5	186-336						15	33
SSL3385F	139.7	5½								
SSL3386A	152.4	6								
SSL3735A	127.0	5								
SSL3735F	139.7	5½	1	325-500	1365	305	1125	70	25	
SSL3736A	152.4	6	244-375							55
SSL3736F	165.1	6½	1							
SSL3737A	177.8	7	1							
SSL4135A	127.0	5		ĺ		ĺ	ĺ			
SSL4135F	139.7	5½	1	325-550	1490	305	1250	70	26	
SSL4136A	152.4	6	242-410							57
SSL4136F	165.1	6½	1							
SSL4137A	177.8	7	1							
SSL5636A	152.4	6			1758	357	1500	70	47	
SSL5636F	165.1	6½	1							
SSL5637A	177.8	7	354-559	475-750						103
SSL5637F	190.5	7½	1							
SSL5638A	203.2	8	1							



Models SSE, SSL, and SSN

Type SSN



Product Code	Pipe	Bore	Bore Engine Ran		А	В	С	D	Approx Wei	
	mm	in	kW	hp	mm	mm	mm	mm	kg	lb
SSN0321F	38	11/2								
SSN0321H	45	13/4	10-34	13-45	455	92	270	92	1.75	4
SSN0402A	51	2			545	125	365	90	3.2	
SSN0402C	55	23/16	23-60	30-80						7
SSN0402D	57	21/4	1							
SSN0802A	51	2								
SSN0802C	55	23/16]							
SSN0802D	57	21/4]							
SSN0802E	60	23/8	30-104	40-130	658	152	440	90	4.5	10
SSN0802F	64	21/2]							
SSN0802H	70	2¾]							
SSN0803A	76	3]							
SSN1303A	76	3	55-149		696	177	475	110	5.7	
SSN1303F	89	31/2		75-200						12.5
SSN1304A	102	4								
SSN1803F	89	31/2	75 -242	100-325	885	202	650	117	8.7	
SSN1804A	102	4								19
SSN1804F	114	41/2								
SSN2104A	102	4								
SSN2104F	114	41/2	100-313	135-420	1020	232	795	113	11.8	26
SSN2105A	127	5								
SSN3105A	127	5								
SSN3105F	145	5½	145 - 384	195-515	1157	272	930	113	18.0	40
SSN3106A	152	6								
SSN3755A	127	5			1270	305	1030	90	23.0	
SSN3755F	140	5½	150 420	200-575						50.6
SSN3756A	152	6	150-429							50.6
SSN3756F	165	61/2]							
SSN5206A	152	6		320-750	1533	357	1275			
SSN5206F	165	61/2	240-559					90	40.0	00
SSN5207A	178	7							40.0	88
SSN5208A	203	8	<u> </u>							
SSN7508A	203	8	400 750	F26 1000	1760	26.5	1500	0.5	F2 0	116
SSN75010A	254	10	400-750	536-1006	1760	398	1580	90	53.0	116

^{*}Please consult Chalwyn UK for technical approvals when higher engine loads are to be used with this SSN range.



Models SSE, SSL, and SSN

Maintenance

- 1. Chalwyn spark arrestors contain no serviceable parts and require minimal maintenance.
- 2. Spark arrestors should be examined daily while in use for any signs of damage and to ensure that the outer case is intact with no cracks, dents, holes or evidence of corrosion.
- 3. In normal conditions, the spark arrestor is self cleaning. However, after prolonged use or long periods of idling, the unit may be cleaned by bringing the engine to full operating temperature. While running
- at high revs, the spark arrestor case should be lightly tapped with a soft hammer to loosen any accumulated carbon; this will be blown out by the exhaust.
- 4. Normally, the first sign of deterioration will be visible externally. We recommend removing the spark arrestor every 1,000 hours and examining it for damage. Tap with a soft hammer as described above and shake out any deposits. Check for loose baffles. Reinstall and run a spark check.

Accessories

UBC body support brackets are available for most SSE, SSL, and SSN models. Please contact Chalwyn for model numbers.

Pipe adaptor diameter reducers (stainless steel) are available for many model sizes up to 6" diameter. Please contact Chalwyn for model numbers.

90 degree and 45 degree connection elbows (stainless steel) are available for many models up to 6" diameter. Please contact Chalwyn for model numbers.

Support Clamps	Spark Arrestor Diameter (B)
UBC-090	SSL034 / SSN032
UBC-125	SSL065 / SSN040
UBC-150	SSL060 / SSL09X / SSN080
UBC-175	SSL15X / SSN130
UBC-200	SSL226 / SSL255 / SSN180
UBC-235	SSL313 / SSL338 / SSN210
UBC-270	SSN310
UBC-300	SSL373 / SSL413 / SSN375
UBC-360	SSL563 / SSN520
UBC-400	SSN750



Americas

AMOT - USA Tel +1 (281) 940 1800 Fax +1 (713) 559 9419 customer.service@amot.com

AMOT - Canada Tel +1 (780) 465 4429 Fax +1 (780) 469 6275 customer.service@amot.com

Asia Pacific

AMOT - China Tel +86 21 6279 7700 Fax +86 21 5237 8560 shanghai@amot.com

Europe, Middle East and Africa

AMOT - UK Tel +44 (0) 1284 715739 Fax +44 (0) 1284 760256 sales@chalwyn.com

AMOT - Germany Tel +49 (0) 40 8537 1298 Fax +49 (0) 40 8537 1331 germany@amot.com

www.chalwyn.com

DS-Spark Arrestors-1219 Rev 3